

ITA168-GM-10J | DATASHEET

Area scan camera 16.8MP, Sony IMX387, CMOS Global shutter, 4/3", Mono, 1 GigE, POE, M42x1 FD 12 mount





GEN**<i>**CAM







KEY ADVANTAGES

MADE IN ITALY Cameras designed and manufactured in Italy by Opto Engineering.

TOP QUALITY SERVICE 5 years warranty.

HIGH ROBUSTNESS Aluminum body & steel lens mount, shock & vibration certified, wide temperature range.

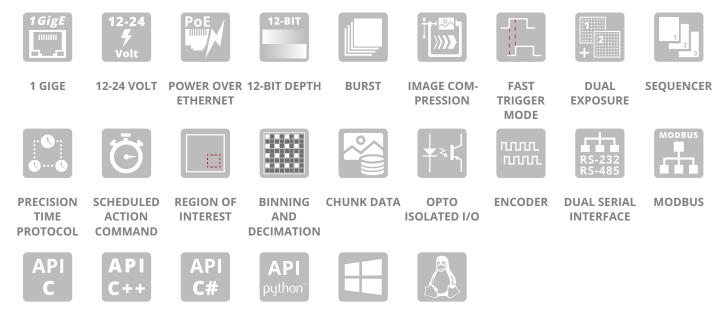
MAXIMUM CONNECTIVITY Isolated PoE supply, broad range of I/Os, serial communication.

HIGH PROCESSING CAPABILITY Large on-board image buffer, large FPGA.

EXCELLENT QUALITY/PRICE RATIO

The ITALA-G series is a series of GigE Vision industrial cameras designed and manufactured in Italy by Opto Engineering®.

KEY FEATURES



API C

API C++

API Python

API C#

n WINDOWS

LINUX

All product specifications and data are subject to change without notice to improve reliability, functionality, design or other. Photos and pictures are for illustration purposes only. Data are reported by design, actual lens performance may vary due to manufacturing tolerances.

opto-e.com

ITA168-GM-10J | DATASHEET



AR glass

7.0

13.6

2.40 µs - 10 s

SPECIFICATIONS

Sensor Specification

Megapixel		16.8	
Resolution		5472 x 3084	
Sensor format		4/3"	
Sensor diagonal	(mm)	21.7	
Pixel size	(µm)	3.45	
Sensor model		IMX387	
Sensor type		CMOS	
Shutter		Global	
Chroma		Mono	

Frame rate1 (fps) Frame rate burst (fps) Exposure time

Filter

Camera Specification

	-		
	ADC resolution	(bit)	10/12
	Dynamic range	(dB)	70.6
	Gain range	(dB)	0-48
	SNR	(dB)	39.9
	Image buffer	(MB)	384
	Image processing		Binning, decimation, ROI, gamma, black level, LUT, defective pixel correction
	Pixel formats		Mono 8/ 10p/10Packed/ 12p/12Packed
ose	Chunk data		yes
input d output	User sets		3
d output 485	Timers/Counters		2/4
ental	Synchronization		Free run, software trigger, hardware trigger, PTP (IEEE 1588)

Connectivity

Data connector		RJ45
Data interface		1 GigE
I/O connector		12-pin Hirose
I/O interface		2x opto-isolated input 4x opto-isolated output
Serial interface		RS232, RS485
Liquid lens controller		no
Enconder interface		yes, incremental
Power supply	(V)	12-24, PoE (IEEE 802.3af class 2)
Max power consumption ²	(W)	5.4

Compliance		
Standards		GigE Vision 2.2, GenICam, GenTL
Client software		ITALA View or other GigE Vision 2.x software
Operating systems		64-bit Windows 10/11
		Ubuntu 18.04/20.04/22.04
Shock and vibration		-
Warranty	(years)	5

Environment

	Environment		
_	Operating temperature ³	(°C)	-25 - +65
	Storage temperature ⁴	(°C)	-10 - +60
_	Operating relative humidity	(%)	20-80, non condensing
	IP rating		IP30

¹ Color-model's fps are calculated using BayerRG8 pixel format

² Measured with 24V power supply

³ Case temperature, measured on the front part of the camera body ⁴ Ambient temperature

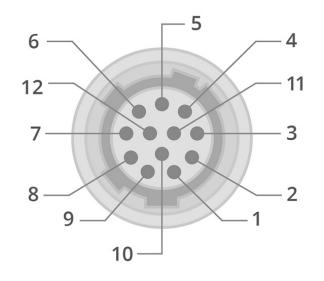
Mechanical Specifications

Mount		M42x1 FD 12
Dimensions	(mm)	52.5 x 52.5 x 56.6
Clamping system		16x M3 threaded holes (on all sides)
Mass	(g)	246

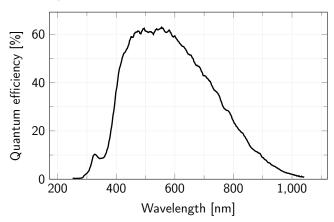
All product specifications and data are subject to change without notice to improve reliability, functionality, design or other. Photos and pictures are for illustration purposes only. Data are reported by design, actual lens performance may vary due to manufacturing tolerances.



HIROSE PINOUT



SENSOR QUANTUM EFFICIENCY



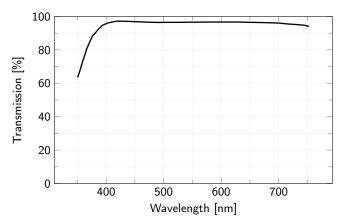
RECOMMENDED ACCESSORIES

Opto-Engineering® suggests the following accessories to power the camera:

- **RT-A72-0418-05**, Ethernet cable, CAT6A, industrial level, high flexible cable with screw, 5 m
- **RT-A65-7105-05**, I/O cable, side 1 HIROSE 12 pin, side 2 cable end, 5 m
- **RT-POE15M-1AFE-R**, 15.4W Single Port Power-over-Ethernet IEEE802.3af Power Injector

Pin	Signal	
1	GND	
2	+VIN	
3	Opto OUT 3	
4	Opto IN 0	
5	Opto OUT 2	
6	Opto OUT 0	
7	Opto REF GND	
8	RS232 RX	
9	RS232 TX	
10	Opto REF V+	
11	Opto IN 1	
12	Opto OUT 1	

FILTERS TRANSMISSION



COMPATIBLE PRODUCTS

Full list of compatible products available here.



A wide selection of innovative machine vision components.

All product specifications and data are subject to change without notice to improve reliability, functionality, design or other. Photos and pictures are for illustration purposes only. Data are reported by design, actual lens performance may vary due to manufacturing tolerances.